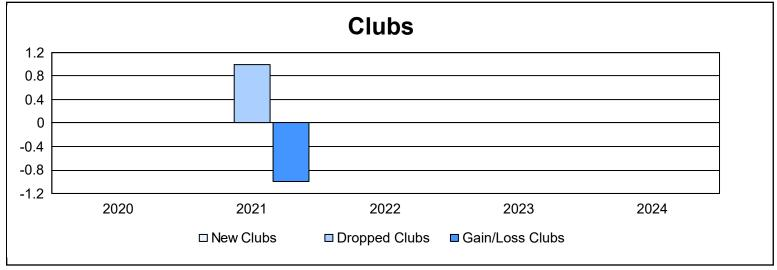
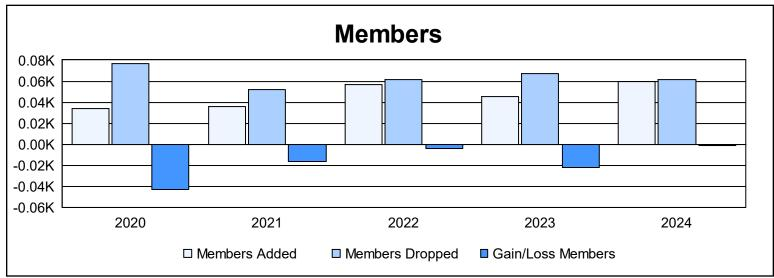
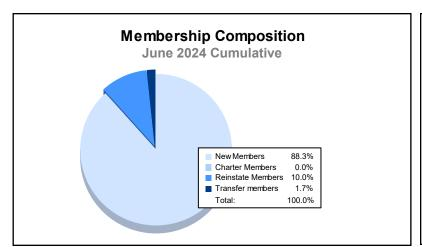
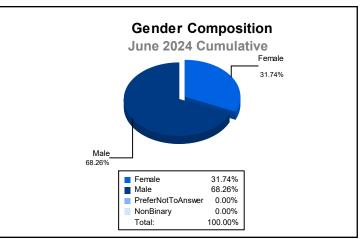
District 38 N As of June 2024 Cumulative

Year	New Clubs	Dropped Clubs	Gain/ Loss Clubs	New Members	Charter Members	Reinstate Members	Transfer Members	Total Member Added	Total Members Dropped	Gain/ Loss Members
2019-2020	0	0	0	20	1	0	13	34	77	-43
2020-2021	0	1	-1	30	0	2	4	36	52	-16
2021-2022	0	0	0	54	0	1	2	57	61	-4
2022-2023	0	0	0	39	0	1	5	45	67	-22
2023-2024	0	0	0	53	0	6	1	60	61	-1
Average	0	0	0	39	0	2	5	46	64	-17









MBR0065 Page 2 of 2 9/11/2024 1:36:05PM